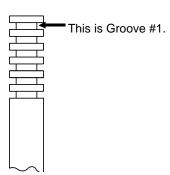
## Q603.001 1999-2000 ARCTIC CAT AC 300 4X4 STAGE 1

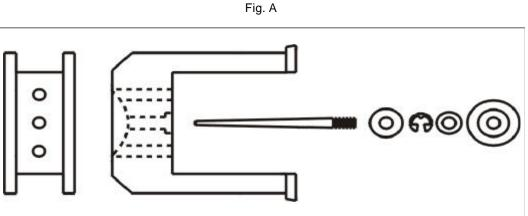
For mildly tuned machines using the stock airbox with stock or aftermarket filter. May also be used with a good aftermarket exhaust system. K&N Filter # AC-3098.

PARTS LIST		
1	Main Jet	DJ122
1	Main Jet	DJ126
1	Main Jet	DJ130
1	Main Jet	DJ134
1	Main Jet	DJ138
1	Fuel Needle	DNO480
1	Adjusting Washer	DW0001
1	E-Clip	DE0001

## STAGE ONE INSTRUCTIONS

- 1. Remove vacuum slide from carbs. Remove stock needles & spacers, noting order of assembly (Fig.A).
- 2. Install Dynojet needle on groove# 3 for applications below 5000 feet, groove #2 for above 5000 feet, using all stock spacers. Install the Dynojet washer above the E-clip.
- 3. Remove stock main jet and replace with Dynojet main provided. Use the DJ130 below 3000 feet, DJ126 from 3000 to 6000 feet and DJ122 above 6000Feet. When using an aftermarket exhaust with a high flow baffle, Use the DJ134 below 3000 feet, DJ130 from 3000 to 6000 feet and the DJ126 above 6000 feet.
- 4. Locate the Fuel Mixture Screw (Fig.B). Using a flat blade screwdriver, turn the mixture screw clockwise until it seats, then turn out 2 3/4turns.





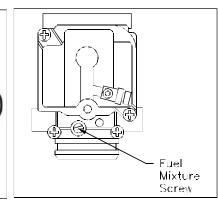


Fig. B